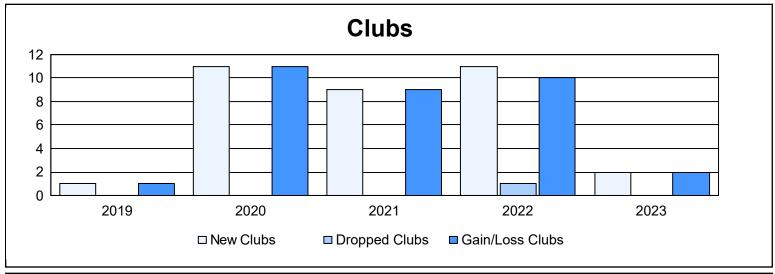
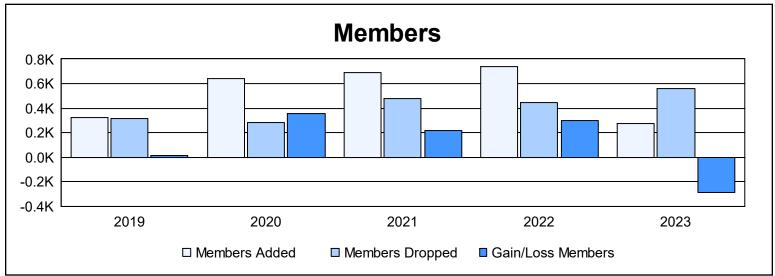
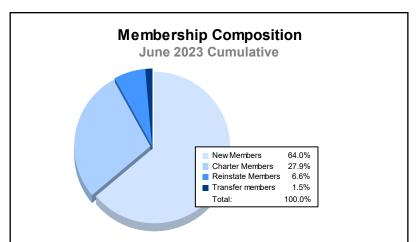
District 317 G

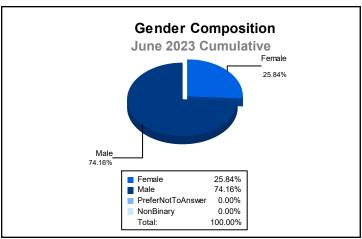
As of June 2023 Cumulative

Year	New Clubs	Dropped Clubs	Gain/ Loss Clubs	New Members	Charter Members	Reinstate Members	Transfer Members	Total Member Added	Total Members Dropped	Gain/ Loss Members
2018-2019	1	0	1	210	47	64	6	327	313	14
2019-2020	11	0	11	305	286	40	7	638	283	355
2020-2021	9	0	9	397	262	18	15	692	478	214
2021-2022	11	1	10	366	304	51	19	740	445	295
2022-2023	2	0	2	174	76	18	4	272	558	-286
Average	7	0	7	290	195	38	10	534	415	118









MBR0065 Page 2 of 2 5/10/2024 0:29:36PM